BL350IC 3.5" LED Recessed Housings

Project:	
Туре:	
Catalog #:	



NEW CONSTRUCTION

LISTED

APPLICATIONS

- 3.5" recessed cans for new construction as well as remodel applications.
- Dedicated housings for LED trims/modules.

ILLUMINATION

• Lumen output dependant upon LED trim/module used.

ELECTRICAL

 2-pin snap-on connector for easy connection to LED trims/ modules.

MOUNTING

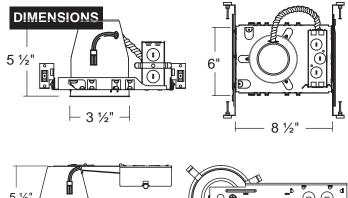
- Bar hangers on new construction model are adjustable from 13⁵/₈" to 25" and can be repositioned 90° on plaster frame.
- Four clips on remodel cans provided to secure to housing and accommodate 1/2" and 5%" ceilings.
- Pre-installed real nail on new model cans easily installs in regular and engineered lumber.

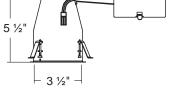
HOUSING

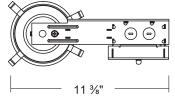
- Galvanized steel construction.
- Contains one 1½", six ½" knockouts and four romex pryouts with stain relief.
- Housing on new construction model can be removed from frame to provide access to the junction box.

WARRANTY/LISTING

- cULus listed for damp locations.
- Meets State of California Title 24 requirements.
- Five year warranty.
- Certified under ASTM-E283 for air tight construction.







ORDERING INFORMATION

MODEL	DESCRIPTION
BL350ICATLEDNND-QN	3½" Dedicated LED IC housing for new construction applications
BL350ICATLEDRND-Q	31/2" Dedicated LED IC housing for remodel applications